Sidexis 4: Efficient and Versatile

Two decades of experience in X-ray software, innovative ideas, and the proven Dentsply Sirona quality combined into one product: Sidexis 4.

Integrated	Modern,	2D/3D	Compare
workflows	intuitive design	Seamless	
Sidexis 4 provides a user friendly, intuitive software solution that can be seamlessly integrated into your daily practice work- flow. As a new plat- form, Sidexis 4 also offers you upgrade options that go beyond just X-rays, creating infinite treat- ment possibilities for today and the future.	Sidexis 4 offers a com- pletely new and modern look. In addi- tion to its updated aesthetics, it also pro- vides users with intui- tive workflows on an easy-to-use surface, new diagnostic tools and a clearly structured design.	Sidexis 4 allows you to view both 2D and 3D data simultaneously within a single seam- less display, elimina- ting the need to switch between pro- grams. Not only does this save time, but cross comparisons provide a more reliable basis for delivering an accurate diagnosis.	Sidexis 4 allows you to display two CBCT scans and up to four 2D images simulta- neously. With the ability to feature side by side images, you are now able to utilize cross comparisons to provide your patient with a clear diagnosis. This added visual capability also helps to increase case acceptance and enhances patient

PC requirements*

Server PC	Minimum requirements	Recon	
Operating system	 Windows Server 2008 R2 Windows Server 2012 R2 Windows Server 2016 Windows 7 Pro SP1 (64bit) Windows 8.1 Pro (64bit) Windows 10 Pro (64bit)* 	• Wind • Wind • Wind	
RAM	≥4 GB	≥ 8 GE	
CPU	≥ 2 GHz DualCore	≥ 2.3 0 with 6	
Hard Drive	> 675 GB	> 1 TB	
	During operation it must be ensured that there is a space available.		

• Windows 8.1 Pro (64bit)(64 • Windows 10 Pro (64bit)(64 • Windows 10 Pro (64bit)RAM ≥ 4 GB ≥ 8 GBCPU ≥ 2 GHz DualCore ≥ 2.3 Gwith 6Graphics card** ≥ 512 MB ≥ 1 GBDirectXDirectX 9.0cDirect	Work station PC	min. req. for 2D station	min. re
CPU ≥ 2 GHz DualCore ≥ 2.3 G Graphics card** ≥ 512 MB ≥ 1 GB DirectX DirectX 9.0c Direct	Operating system	• Windows 8.1 Pro (64bit)	 Winc (64 k Winc Winc
Graphics card**≥ 512 MB≥ 1 GBDirectXDirectX 9.0cDirect	RAM	≥4 GB	≥ 8 GB
DirectX DirectX 9.0c Direct	CPU	≥ 2 GHz DualCore	≥ 2.3 G with 6
Entre	Graphics card**	≥ 512 MB	≥1GB
	DirectX	DirectX 9.0c	Direct: higher
Hard Drive $\geq 5 \text{ GB}$ $\geq 5 \text{ GE}$	Hard Drive	≥5GB	≥5GB

* More information at www.sidexis.com/systemrequirements

 System requirements of the hardware used may vary.
 ** For the interaction with the 3D-rendered volume to be reliable and "smooth", graphics cards with at least the following Passmark GPU benchmark values are recommended: NVIDIA: Passmark > 1000; AMD: Passmark > 1500; Onboard: > 540



Dentsply Sirona

communication.

Sirona Dental Systems GmbH Fabrikstraße 31, 64625 Bensheim, Germany dentsplysirona.com

THE DENTAL SOLUTIONS COMPANY™

nmended requirements

dows Server 2008 R2 dows Server 2012 R2 dows Server 2016

GHz QuadCore processor 64 bit (x64)

always sufficient hard disk

eq. for 3D station

dows 7 Professional, Ultimate bit), also under Bootcamp; dows 8 Pro (64 bit) dows 8.1 Pro (64 bit)

GHz QuadCore processor 64 bit (x64)

tX 10 with WDDM 1.0 or r driver

Procedural Solutions

Preventive Restorative Orthodontics Endodontics Implants Prosthetics

Enabling Technologies

CAD/CAM Imaging Treatment Centers Instruments



THE DENTAL SOLUTIONS COMPANY™



Sidexis 4: Imaging Software The New Gold Standard

dentsplysirona.com



Optimum Workflow with a Clear Structur

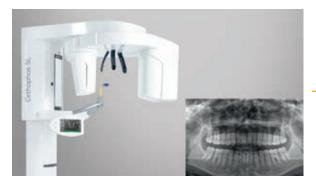
Sidexis 4 provides truly dynamic diagnostic capability. Its modern and intuitive design creates a user friendly environment for all of your day to day treatment planning and diagnosis. Everything you need to detect, diagnose and discuss treatment planning is right at your fingertips within a single tool.

Scan

Sidexis 4 is the epitome of true integration. Displaying your 2D and 3D scans, and intraoral camera images all within a single view has never seemed possible, until now. The software connects directly with your X-ray unit, assigning the images instantaneously to the respective patient file. With the quick and easy import function, also for 3rd party CBCT data, practice work with referrals speeds up significantly.



Xios XG Supreme



Orthophos SL



Galileos

Sidexis 4: The Ideal Solution

All image data at a glance - the Sidexis 4 principle.





Diagnose

Once you have integrated the diagnosis function into your daily workflow, you won't want to work any other way. The Timeline function displays your patient history in chronological order using a visually dynamic and easy to navigate tool. The Drag & Drop function allows you to select the images that you require for diagnosis and

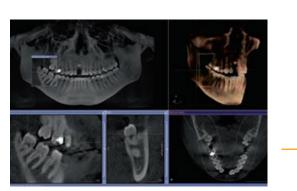
Scan



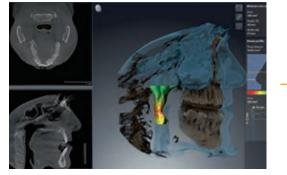
then displays those images side by side in a single light box, regardless if they are 2D, 3D or intraoral.
3D images are able to be used interactively in order to enhance the process, providing an additional visual comparison.

Plan

Sidexis 4 provides a unique platform for integrated solutions from Dentsply Sirona, opening the door to a number of options including, sleep apnea, implantology, functional diagnostics and more. The SICAT software package delivers effective solutions that will not only assist you in providing better care for your patients, but that will also enhance your practice workflow, saving you time and giving you piece of mind.



Galileos Implant



SICAT Air



SICAT Function

Treat

With Sidexis 4 and SICAT you are able to offer your patients a complete solution and a range of possibilities, without having to refer them elsewhere. Your patient has the benefit of being treated at one location, in a limited number of visits and in return, you are able to add endless value to your practice.



CEREC Guide 2



SICAT Optisleep therapeutic appliance



SICAT Optimotion therapeutic appliance

Plan

Treat